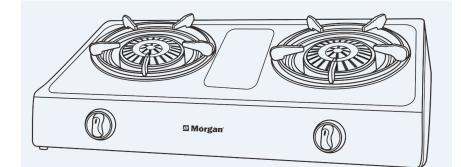
Mórgan[®]

USER MANUAL

Mórgan°



Market Expansion Services by www.dksh.com.my



E-mail: electrical.appliance@dksh.com www.morgan.my f facebook.com/morganappliances

Gas Stove

MGS-SC9313CD

 \Leftrightarrow

OPERATING INSTRUCTIONS

1. BURNER IGNITION AND FLAME ADJUSTMENT.

A. Turn on the gas tank regulator tap.

B. Push the switch fully and turn to "ON" position. The flame can be adjusted



between "ON" and "OFF" position by turning the switch to "OFF" position.





To produce a good flame, turn the Damper (air adjuster) up or down until the flame turns blue.

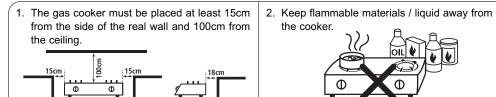


- 1. Ensure all parts of the household cooker are completely assembled correctly.
- 2. Attach rubber legs in its proper place and secure them using a screwdriver.
- 3. Insert a rubber hose in the edge on the gas pipe and insert it as deep as possible. Attach and tighten the rubber hose with hose clamp.
- 4. Place both of the Pan Support which have the same dimension on the right and left.

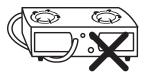
MAINTENANCE

- 1. Clean the burner head and the top side of the burner with a brush to remove any dirt stuck to it.
- 2. Clean the pan support and other stainless steel parts using a little soapy water.
- 3. Remove dirt stuck to the electrodes to ensure proper ignition.

CAUTION



3. Ensure that the hose is not placed beneath the cooker.



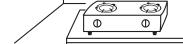
regulator from the gas supply. Open all

windows to dispel

the gas.



ventilated room. •

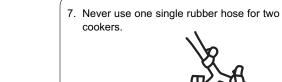


6. Attach a rubber hose on the gas tank. 5. Should there be any gas leakage, detach the



CAUTION

the flame.

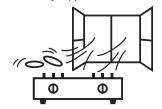




9. Never use a cooking utensil that eclipses the entire cooker surface.




11. Never use a lightweight cooking utensil as the wind may topple it.



13. Always inspect for gas leakage. Do not turn on the fan or light a flame near the cooker.



15. Always ensure boiling water does not overspill to the surface of the cooker.





8. Never use a cooking's utensils that cover the

flame on the burner because it will extinguish

12. Always inspect the cooker before every use.



14. CAUTION: Cooker surface is extremely hot after cooking and may burn your hands.



16. Never hang any cloth or flammable materials above the cooker. Accidents can happen.

